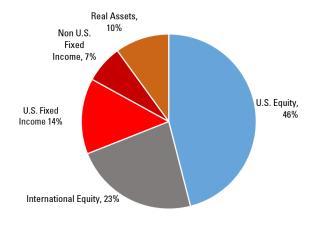
PASSIVE DIVERSIFIED GROWTH POOL

Foundation For The Carolinas offers diverse investment options to grow assets for maximum philanthropic impact

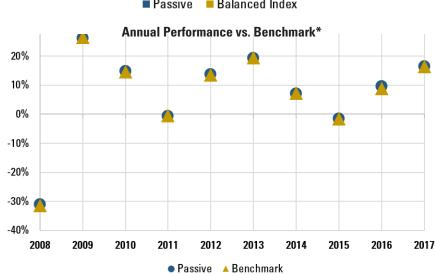


- Offers broad domestic, international and emerging market exposure via large cap and small cap securities combined with a modest allocations to global fixed income and real assets
- ► This passive portfolio is built using low-cost exchange traded funds

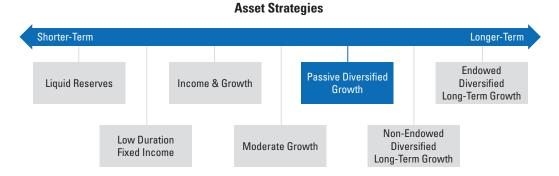
Actual and Pro Forma Returns* (as of December 31, 2017) 16.4% 16.4% 16% 14% 12% 9.9% 9.8% 10% 7.9% 8.0% 8% 6.1% 6.0% 6% 4.5% 4.8% 4% 2% 0% 3 Year 3 Month 1 Year 5 Year 10 Year Passive Balanced Index



Target Allocations



*Actual returns net of fees for 3 month, YTD, and 1 year periods. Proforma returns for remaining periods. Benchmarks available upon request.



 $Individual fund \ earnings \ may \ not \ reconcile \ to \ Foundation \ For \ The \ Carolinas' \ reported \ performance \ as \ a \ result \ of \ contributions, \ distributions \ and \ rebalancing \ in the fund. A successful investment \ program \ includes \ consideration \ of \ your \ grant making \ intentions \ and \ time frame \ for \ investments. \ Past \ performance \ is \ not \ indicative \ of \ future \ results.$

Contact us today for more information:

Greg Beuris Vice President & Director, Investment Reporting

Call

704.973.4522 800.973.7244

Email

gbeuris@fftc.org

Learn more

www.fftc.org

PASSIVE DIVERSIFIED GROWTH POOL





Portfolio Categories	Manager/Fund		Asset Class	Role in Portfolio
Vanguard ETFs				
Global Equity - 69%				
- Total Stock Market Index	Broad Domestic Market		Equity	Diversified Growth
- Total International Stock Index	Broad International Market			
Fixed Income - 21%				
- Total Bond Market Index	Broad Domestic Bond Market		Fixed Income	Reduce Volatility
- Total International Bond Index	Broad International Bond Market		TIAGU IIICUIIIG	neduce volatility
D 18 4 400/				
Real Assets - 10%				
Real Estate Investment Trust Index	Domestic REITS		Real Assets	Inflation Sensitive
Energy Index	Domestic Investable Energy		110011 100010	

^{*}Includes weighted Investment Manager and other investment-related expenses.

Expense Ratio* 0.19%